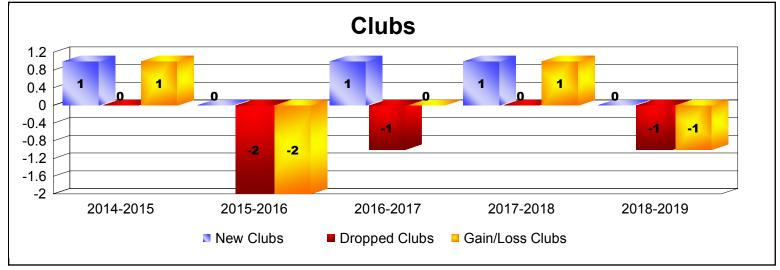
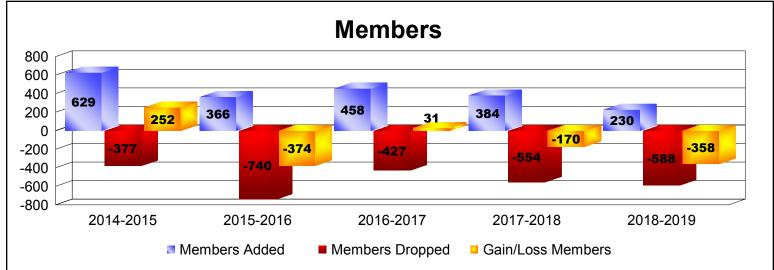
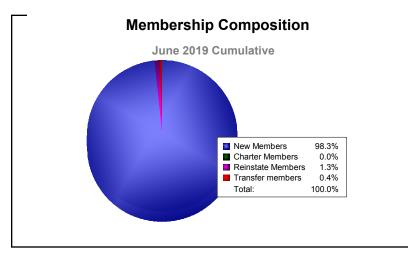
District 334 D

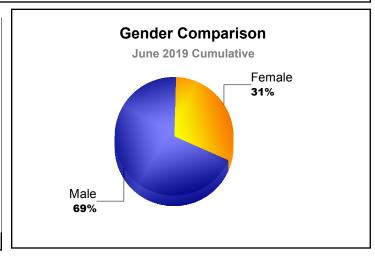
As of June 2019 Cumulative

Year	New Clubs	Dropped Clubs	Gain/ Loss Clubs	New Members	Charter Members	Reinstate Members	Transfer Members	Total Member Added	Total Members Dropped	Gain/ Loss Members
2014-2015	1	0	1	580	48	1	0	629	-377	252
2015-2016	0	-2	-2	359	0	6	1	366	-740	-374
2016-2017	1	-1	0	417	28	9	4	458	-427	31
2017-2018	1	0	1	357	21	2	4	384	-554	-170
2018-2019	0	-1	-1	226	0	3	1	230	-588	-358
Average	1	-1	0	388	19	4	2	413	-537	-124









MBR0065 Page 1 of 1 10/3/2019 3:09:08PM